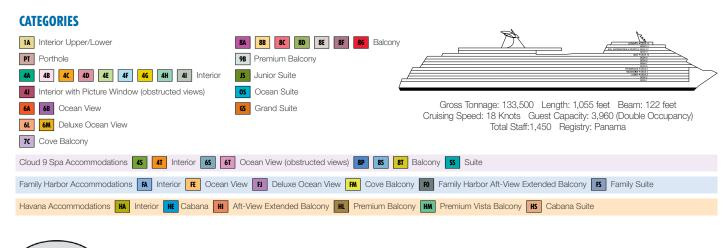
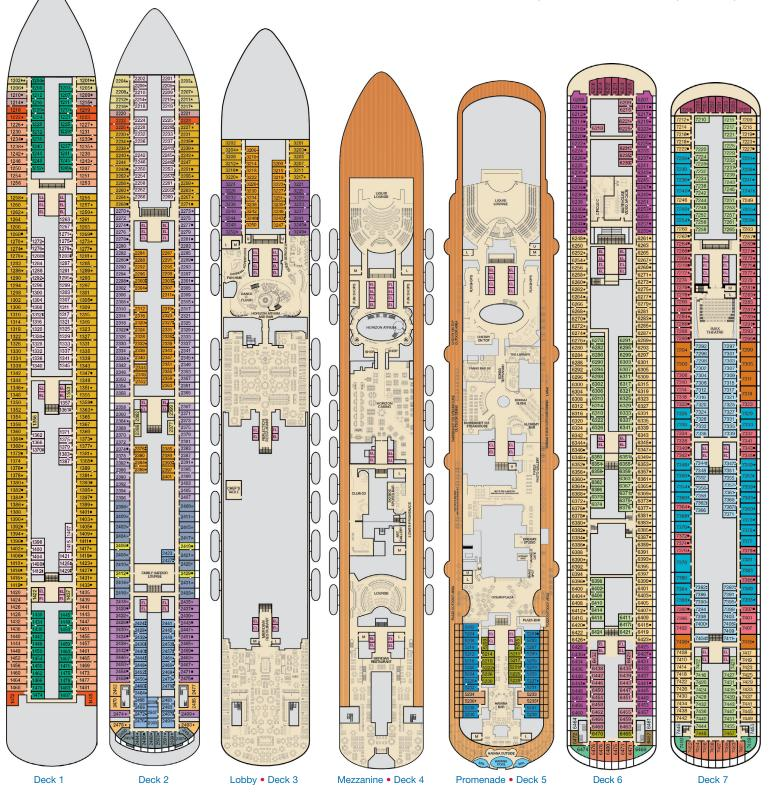
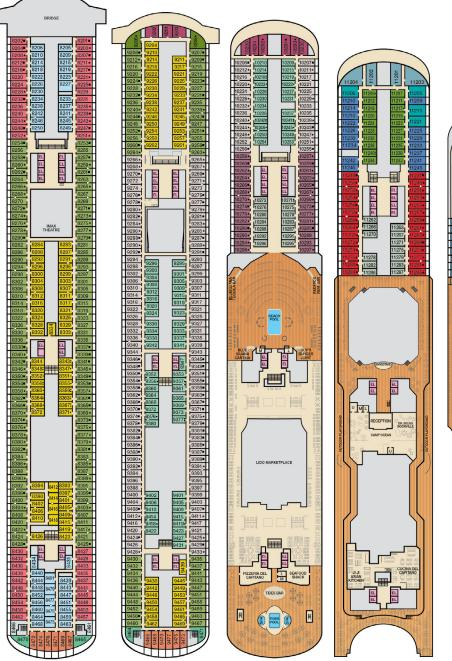
ACCOMMODATIONS SYMBOL LEGEND

- ▲ Twin Bed and Single Sofa Bed
- ★ 2 Twin Beds (convert to King) and Single Sofa Bed • 2 Twin Beds (convert to King) and 1 Upper Pullman
- 2 Twin Beds (convert to King) and 2 Upper Pullmans
- 2 Twin Beds (convert to King), Single Sofa Bed and 1 Upper Pullman
- † 2 Twin Beds (convert to King) and Double Sofa Bed
- ▼ 2 Twin Beds (convert to King), Single Sofa Bed and 2 Upper Pullmans. Beds do not convert to King when both Upper Pullmans in use.
- 2 Twin Beds (convert to King), Double Sofa Bed and 1 Upper Pullman
- ◆ Stateroom with 2 Porthole Windows
- Connecting staterooms (ideal for families and groups
- * Twin Beds do not convert to a King Bed. U Unisex Wheelchair Accessible Restroom
- Junior Suites with obstructed views: 9205, 9206.
- 6B Staterooms with obstructed views: 3232, 3236, 3240, 3244, 3248, 3252, 3229, 3233, 3237, 3241, 3245 and 3249.
- All accommodations are non-smoking.

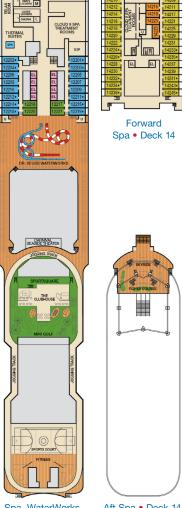
Accessible staterooms are available for guests with disabilities. Please contact Guest Access Services at 1-800-438-6744 ext. 70025 for details, or visit http://www.carnival.com/about-carnival/special-needs.aspx

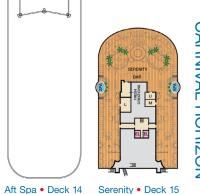






Deck 8





Deck 9 Lido • Deck 10 Deck 11 Spa. WaterWorks & Sports • Deck 12

CARNIVAL HORIZON®

ACCOMMODATIONS SYMBOL LEGEND

- ▲ Twin Bed and Single Sofa Bed
- ★ 2 Twin Beds (convert to King) and Single Sofa Bed
- 2 Twin Beds (convert to King) and 1 Upper Pullman 2 Twin Beds (convert to King) and 2 Upper Pullmans
- 2 Twin Beds (convert to King), Single Sofa Bed and 1 Upper Pullman
- † 2 Twin Beds (convert to King) and Double Sofa Bed
- ▼ 2 Twin Beds (convert to King), Single Sofa Bed and 2 Upper Pullmans. Beds do not convert to King when both Upper Pullmans in use.
- 2 Twin Beds (convert to King), Double Sofa Bed and
- ◆ Stateroom with 2 Porthole Windows
- Connecting Staterooms
 (ideal for families and groups of friends)
- * Twin Beds do not convert to a King Bed.
- U Unisex Wheelchair Accessible Restroom


- All accommodations are non-smoking.
- --- Accessible Routes including Ramps
- n Restrooms, Elevators, Lifts and other Accessible Areas n Fully Accessible Staterooms (FAC)
- n Fully Accessible Staterooms Single Side Approach
- n Ambulatory Accessible Staterooms (AAC)

DECK PLANS

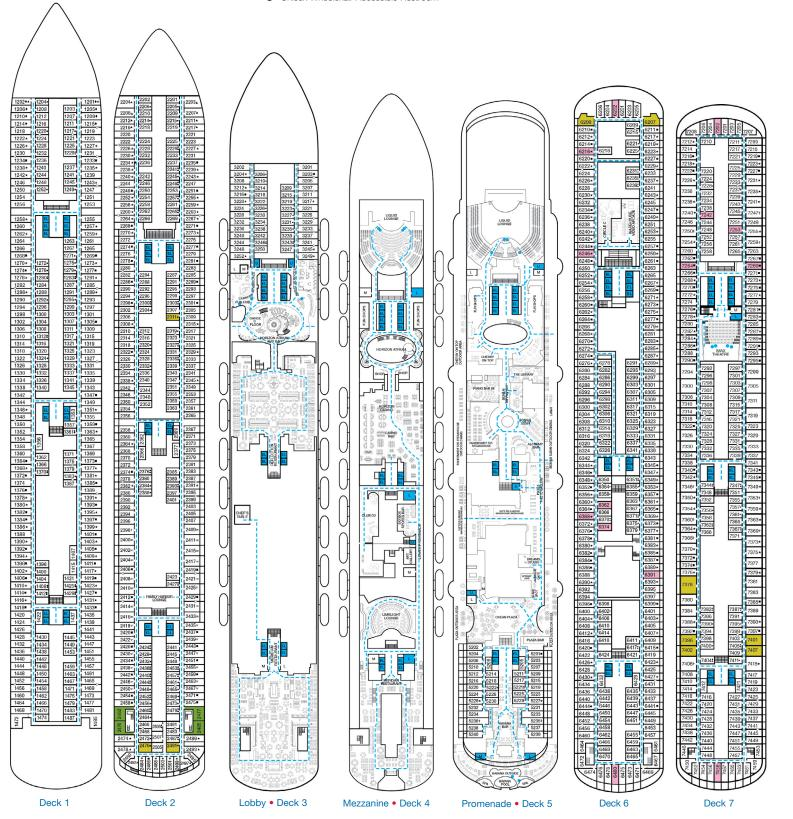
Deck 8

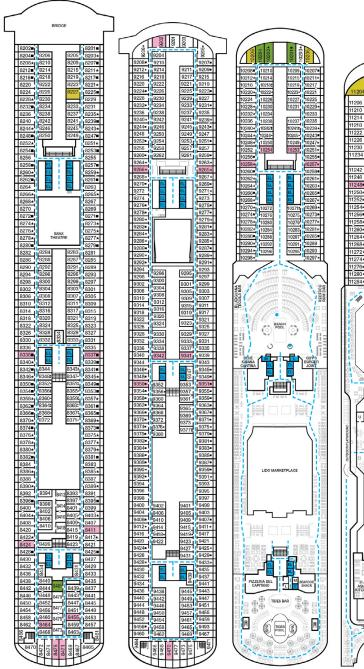
Please contact Guest Access Services for specific ship accessibility features. You may also visit

http://www.carnival.com/about-carnival/special-needs.aspx



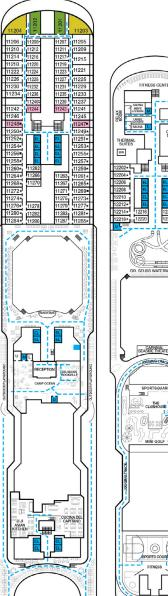
Gross Tonnage: 133,500 Length: 1,055 feet Beam: 122 feet Cruising Speed: 18 Knots Guest Capacity: 3,960 (Double Occupancy)
Total Staff:1,450 Registry: Panama

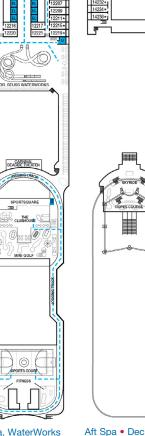




Deck 9

Lido • Deck 10





THE SALON



Spa, WaterWorks & Sports • Deck 12

Deck 11



Aft Spa • Deck 14 Serenity • Deck 15